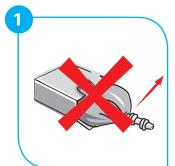
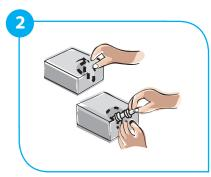
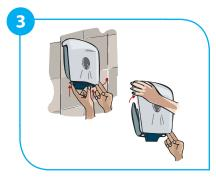
How to Replace a Soft Care Line Cartridge



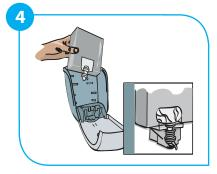
Do not remove bag from cardboard box.



Open Soft Care packaging along tab & pull out dispensing nozzle.



To open Soft Care dispenser unit press the release button at the bottom of the unit and pull the top of the cover forward.



Fit cartridge into Soft Care dispenser unit ensuring the nozzle is in place.



Close the front cover. The unit is now ready for use.



When cleaning the dispenser, support the front cover with your fingertips and wipe in vertical movements from the bottom to the top to prevent the product from being dispensed.



