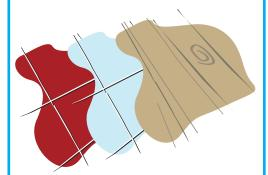


# Mini Guide - Carefree Satin

Available in 5 litres





Vinyl, linoleum, stone, sealed wood and cork

## **Keeping safe:**

- Non-classified
- Ventilate

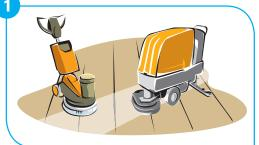
12130 - MG\_234 - en-GB - 12/11

QUESTIONS? Freephone UK: 0800 525 525 Freephone IRE: 01 8081808

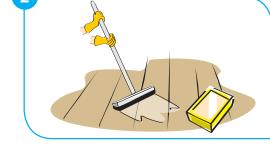


### Using...

3



**Prepare:** Strip off old polish. Remove slurry. Damp mop and dry.



#### **Protect:**

Apply thin coat of Carefree Satin using an applicator or mop 6 inches from the wall, using a figure of 8 motion with overlapping passes.



Allow to dry for 30 minutes or longer. When dry, apply second and subsequent coats to the edge of the floor.



#### Maintain:

Machine scrub/ damp mop or spray clean using Carefree Maintainer. Do not machine maintain for 24 hours.



Please note: All telephone calls to this number are recorded for training and quality purposes.